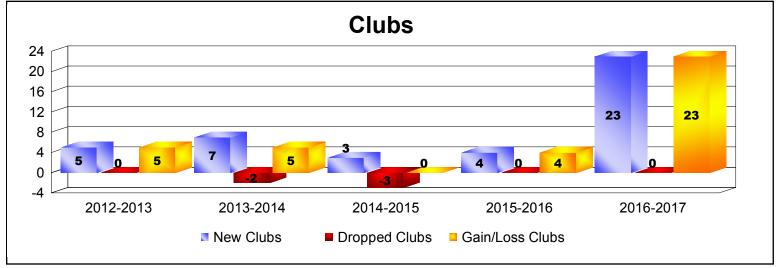
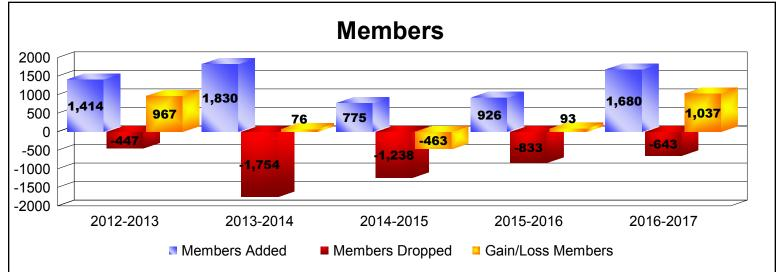
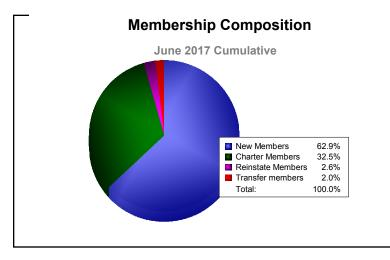
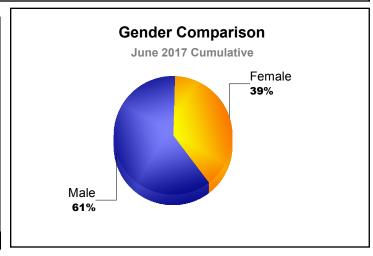
District 3234D2 As of June 2017 Cumulative

Year	New Clubs	Dropped Clubs	Gain/ Loss Clubs	New Members	Charter Members	Reinstate Members	Transfer Members	Total Member Added	Total Members Dropped	Gain/ Loss Members
2012-2013	5	0	5	1241	111	55	7	1414	-447	967
2013-2014	7	-2	5	1473	225	123	9	1830	-1754	76
2014-2015	3	-3	0	587	119	66	3	775	-1238	-463
2015-2016	4	0	4	643	164	69	50	926	-833	93
2016-2017	23	0	23	1057	546	44	33	1680	-643	1037
Average	8	-1	7	1000	233	71	20	1325	-983	342









MBR0065 Page 1 of 1 7/21/2017 12:52:10PM